

Proportional solenoid Pl29V to VDE 0580 Plug plate to ISO 4400/DIN 43650 Protection class IP65

DESCRIPTION

The Pl29V is a proportional solenoid. Its design corresponds to VDE standard 0580. The steel housing is zinc coated as a standard. Static pressure-tightness is 350 bars. All o-rings are Viton. The solenoids are fixed to the valve with four screws. Depending on the intended use, the solenoid can be supplied with a plug screw, or with integrated manual override. The connector plate corresponds to ISO 4400 and DIN 43650.

FUNCTION

The horizontal force-stroke characteristics in the working stroke range means that:

- a more or less linear force absorption can be achieved with constant stroke and increasing current absorption;
- a more or less linear stroke variation can be achieved when working against a spring and with increasing current absorption.


This ensures that the reference voltage is adequate at the specified reference temperature to reach the limit current in every case.

APPLICATION

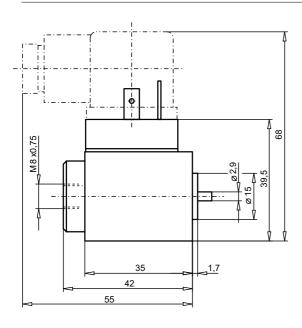
Essential for hydraulic proportional-way-, pressure- and current valves. Because of the risk of overheating, the solenoid must never be used separately. The lenght of the fixing screws depends on the base material of the body. An o-ring is used for the valve seal. Information on screws and o-rings will be found in the data sheets relating to the valves concerned. Before changing the plug screw or the screw with integrated manual override, care must be taken to ensure that the solenoid is not under pressure. Risk of injury! The maximum operating pressure is determinded by the valve actually used.

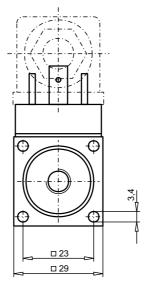
CONTENTS

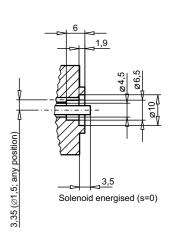
TYPE CODE



DIMENSIONS









CHARACTERISTICS

Static pressure tightness 350 bar (seal diameter of valve max. 15 mm) Coil winding insulation class Over device plug connection to ISO Connection/Power supply

4400/DIN 43650, (2P+E), other connections on request

Protection class EN 60529 IP65 Relative duty factor

Reference temperature Seal Fluid

Mounting screws Housing

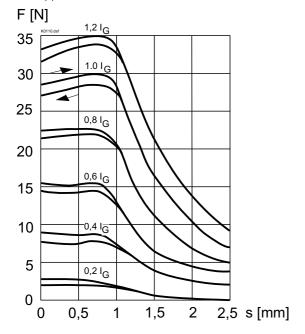
100% 50°C Viton, other on request Mineral oil, other fluid on request 4xM3 (Quality 8.8) Zinc coated steel housing, other

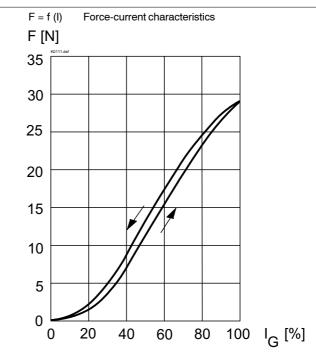
surface treatments on request

		12VDC	24VDC
Totale stroke	(mm)	2,5	2,5
Working stroke	(mm)	1	1
Rated force	(N)	29	29
Hysteresis of rated force	(%)	5,5	5,5
Hysteresis of rated current	(%)	5,5	5,5
Nom. linearity deviation	(%)	4,5	4,5
Rated resistance	(Ω)	7,2	31
Rated current	(A)	1,08	0,54
Limiting current	(A)	1,08	0,54
Linearity current	(A)	0,2	0,1
Actuation current	(A)	0,02	0,01
Nominal wattage	(W)	8,1	8,8
Performance limit	(W)	13	13
Number of windings	(-)	645	1'310
Inductivity	(mH)	12	45
Armature weight	(kg)	0,014	0,014
Solenoid weight	(kg)	0,21	0,21

PERFORMANCE

F = f(s)Force-stroke characteristics





ACCESSOIRES

Plug HB0 * Article No. 239.2033 Plug with integrated manual override HB4,5 * Article No. 253.8000

* = acc. data sheet 1.1-300

Article No. 219.2001 Plug grey Plug black Article No. 219.2002

Technical explanation see data sheet 1.1-410E